
How to Obtain Your PA Access to Criminal History (PATCH) Clearance

PA Child Protective Services Law requires that all volunteers submit/update their PA Access to Criminal History Clearance (free) every 5 years. The due date for this clearance will be based on the date listed on the volunteer's last clearance. If the expiration date of the previous clearance will occur during an upcoming year, then an updated clearance will need to be completed prior to the start of that year.

Completed clearances must be submitted to the LCYIC's Program Coordinator at bhubbard@co.lancaster.pa.us.



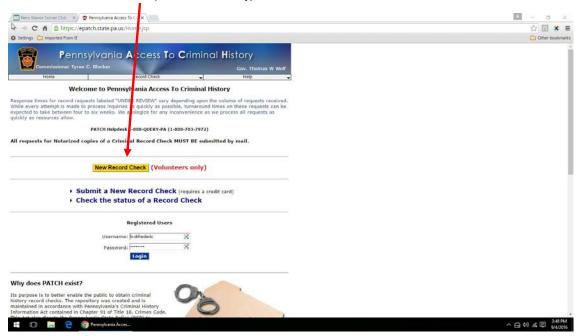
Below is an example of a completed clearance.

Click the link below to begin completing your clearance submission.

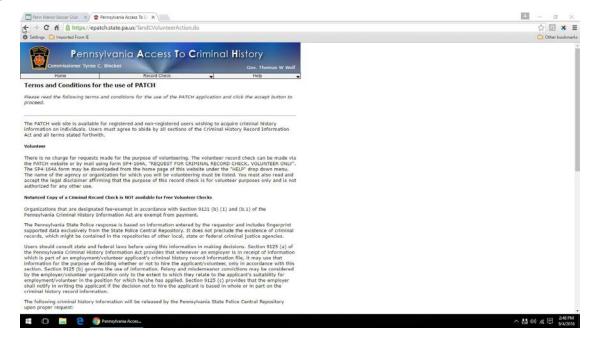
https://epatch.state.pa.us/Home.jsp

The following instructions will help guide you through the submission process.

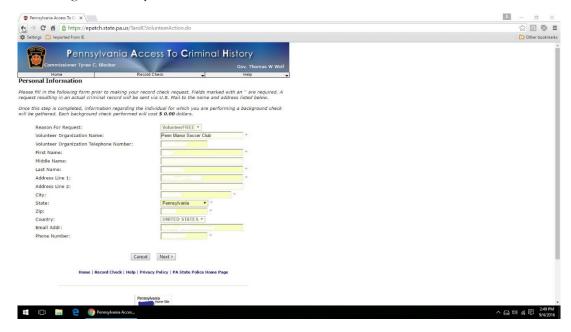
1. Click on "New Record Check (Volunteers Only)" button.



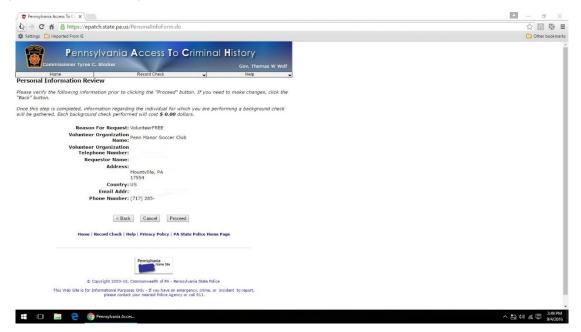
2. Agree to the Terms and Conditions.



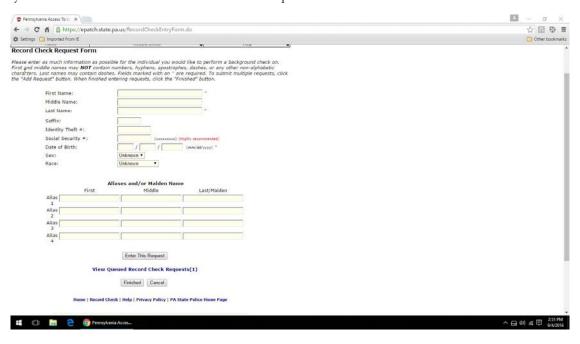
3. Select "Volunteer FREE" for the Reason for Request field and type "Lancaster County Youth Intervention Center" for the Volunteer Organization Name field. Volunteer Organization Telephone Number field can be left blank. Fill out the remaining fields with your information and then click the "Next" button.



4. Verify the information that you entered and then click the "Proceed" button.



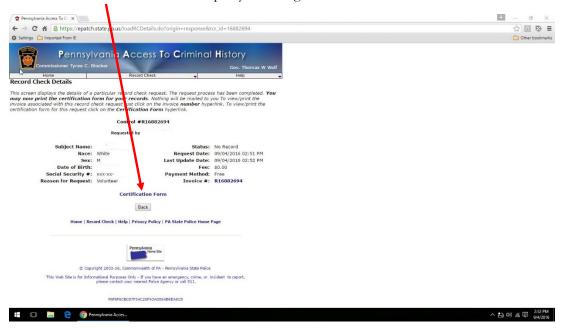
5. Enter your information and click the "Enter This Request" button.



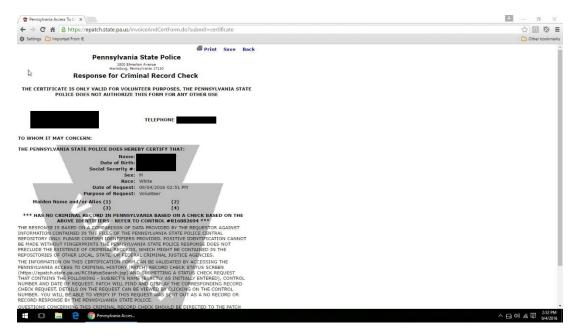
6. The system will process your record check and give you the following page. Click on the provided Control # to open the results page.



7. Click on the "Certification Form" link to open your background check.



8. Print this form out for submission.



Completed clearances must be submitted to the LCYIC's Program Coordinator at bhubbard@co.lancaster.pa.us.

Below is an example of a completed clearance.